Immunotherapeutic Considerations Treating the MMR Deficient

and Proficient Locally advanced Rectal Cancer

Uqba Khan, MD

Assistant Professor in Clinical Medicine Department of Hematology/Oncology Weill Cornell Medicine New York Presbyterian Brooklyn Methodist Hos

- NewYork-Presbyterian



Disclosures

• Advisory Board: Astra Zeneca, Amgen, Guardant, Cardinal Health

Outline

- Prognostic and Predictive Significance of MMR/MSI
- Importance of incorporating immunotherapy in locally advanced rectal cancer
- Implications of MMR in advanced CRC
- Neo-adjuvant immunotherapy in advanced colon cancer
- Checkpoint inhibitors in locally advanced rectal cancer
- Ongoing trials

Why we need immunotherapy in LARC?

Traditional Therapy (Chemotherapy + Radiation + Surgery)	
Fecal Incontinence	
Sexual Dysfunction	
Urinary Dysfunction	
Peripheral Neuropathy	
Colostomy	
Quality of Life	

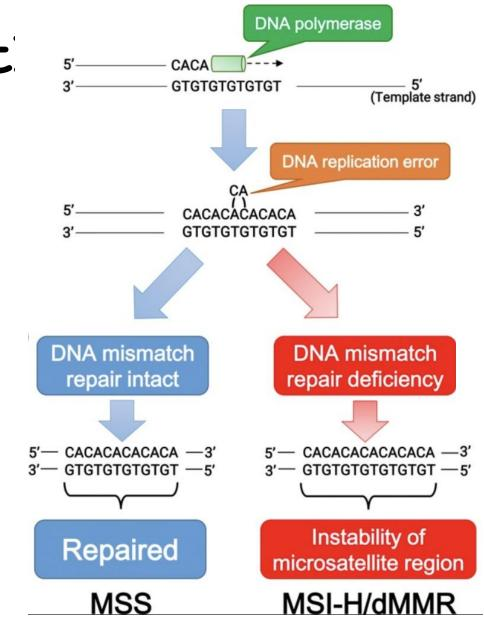
Immunotherapy		
Higher cCR		
Potentially avoid CRT and Surgery		
Better side effect profile		
Avoid long term side effects		
Better Survival		
Improved Quality of life		

Mismatch Repair Pat

MMR pathway plays an important role in maintaining DNA fidelity by repairing DNA replication errors

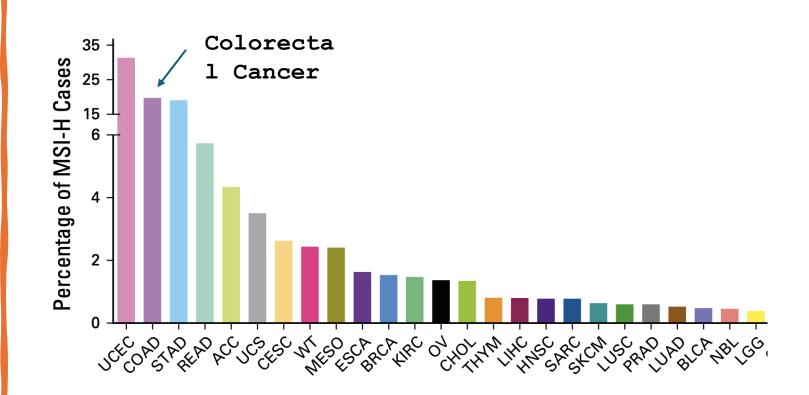
MMR deficiency leads to a molecular feature of microsatellite instability (MSI) and predisposes to cancer

Lynch Syndrome is caused by heterozygous germline mutations in one of the four key MMR genes, MLH1, MSH2, MSH6, and PMS2.



Eso et al. J Gastroenterold

MSI-Most relevan Biomark er for CRC

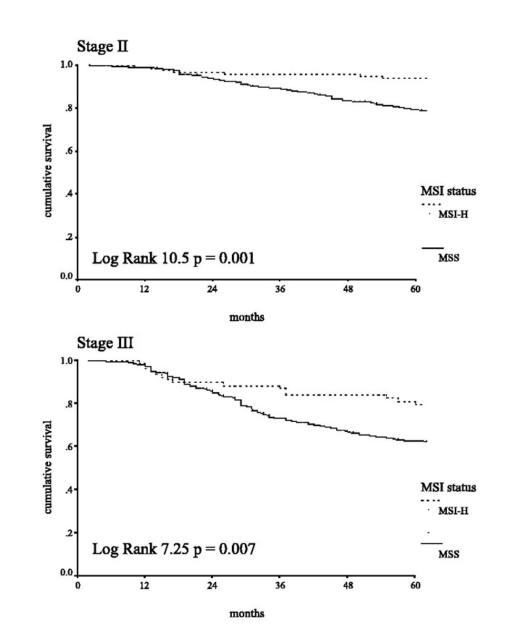


- 5 -1 0 % of rectal cancers have M M R deficiency
- M is m atch repair deficiency is known to occur in som e tum ors either by som atic m utation of M M R genes or via inherited germ line M M R pathwaym utation, as in Lynch syndrom e

Bonneville et al. JCO Precisio

MSI- is both Prognostic & Predictive Improved overall survival in Bit on and HE CRC with

- High efficacy of checkpoint inhibitors in MSI-High tumors
- Fluorouracil-based chemotherapy is less effective in MSI-H patients.



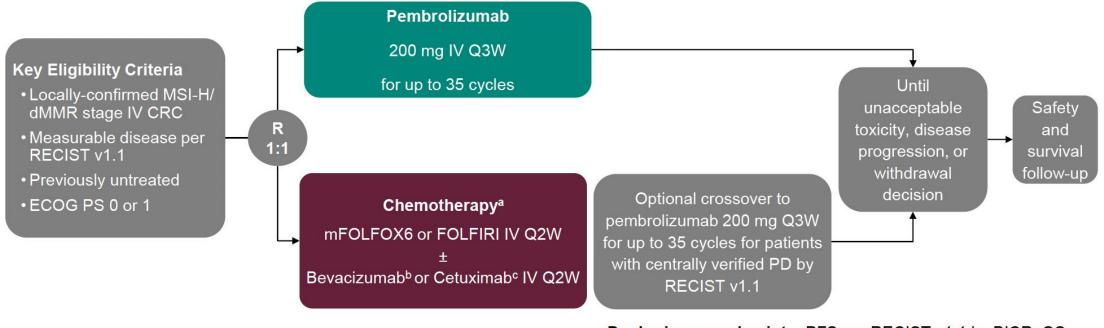
MMR-D and MMR-P CRC: 2 Different Clinical Entities

MMR-Proficient CRC	MMR-Deficient CRC
Approx. 85%	Approx. 15%
Less Favorable Survival	Better Survival
5FU based chemo works better	5FU based chemo is less effe
Immunotherapy less effective	Immunotherapy very effective
Chemo- SOC in mCRC	Immunotherapy SOC mCRC

Early Signals- Immunotherapy works better in both early stage Proficient and

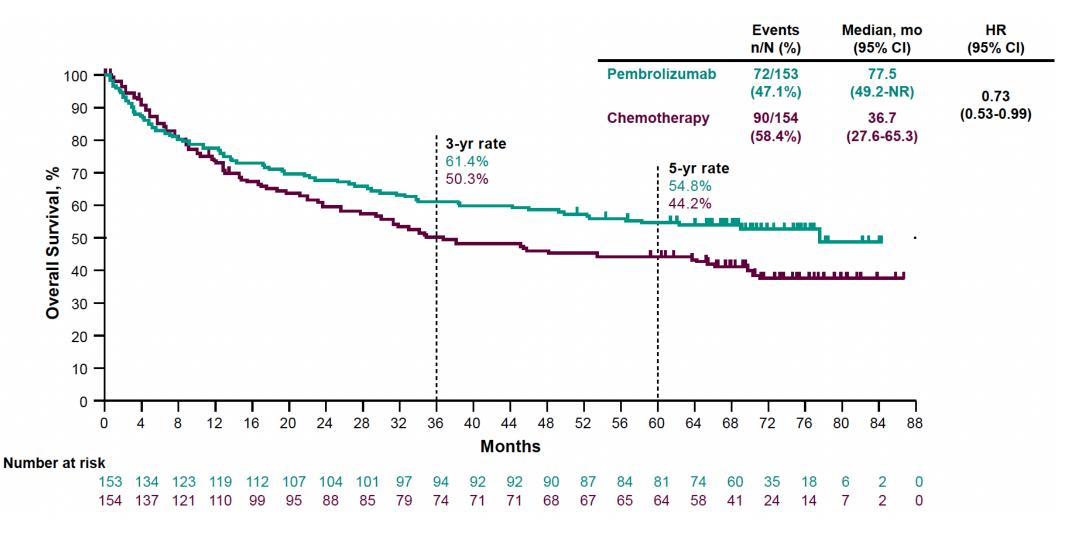
Immunotherapy Trials in MMR-Deficient Metastatic CRC and Localized Colon Cancer

Keynote 177- Is immunotherapy better than standard chemo in stage 4 MSI-H CRC?



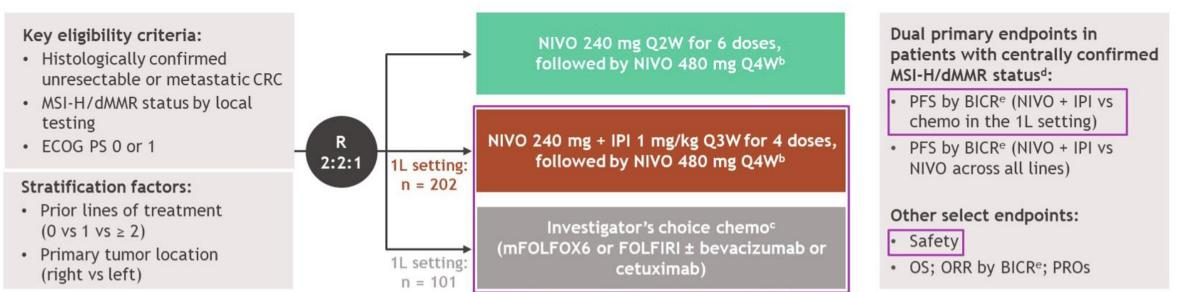
- Dual primary end points: PFS per RECIST v1.1 by BICR; OS
- Secondary end point: Safety
- Exploratory end point: DOR per RECIST v1.1 by BICR
- Median time from randomization to data cutoff: 73.3 months (6.1 years; range, 64.9-89.2 months)

Improved Overall Survival with Pembrolizumab



ESMO Congress 2023

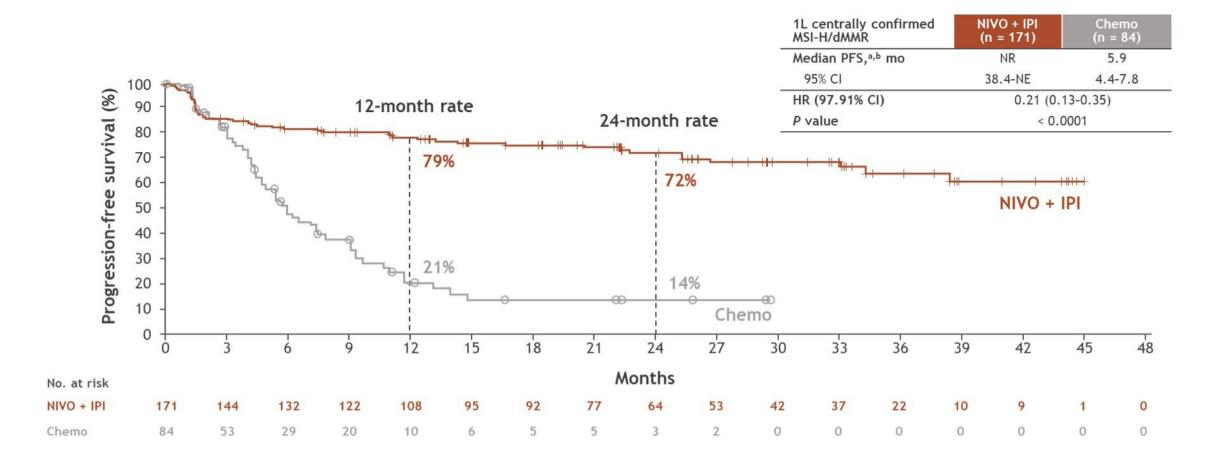
Checkmate 8HW- Can dual immunotherapy improve survival in MSI-H mCRC



Treatment until disease progression, unacceptable toxicity, withdrawal of consent (all arms), or a maximum treatment duration of 2 years (NIVO and NIVO + IPI arms only)

> Thierry Andre. ASCO GI 2024

NIVO +IPI clearly improved PFS

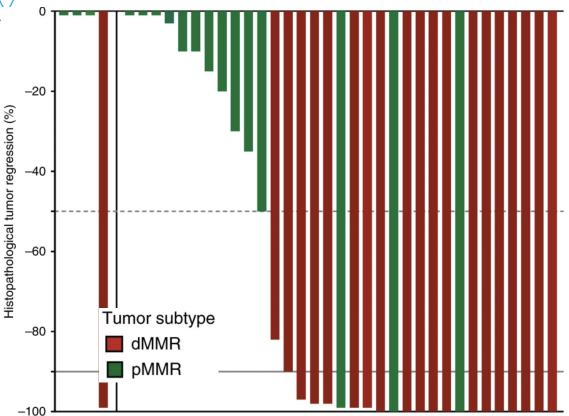


Thierry Andre. ASCO GI 2024

NICHE-1 Study

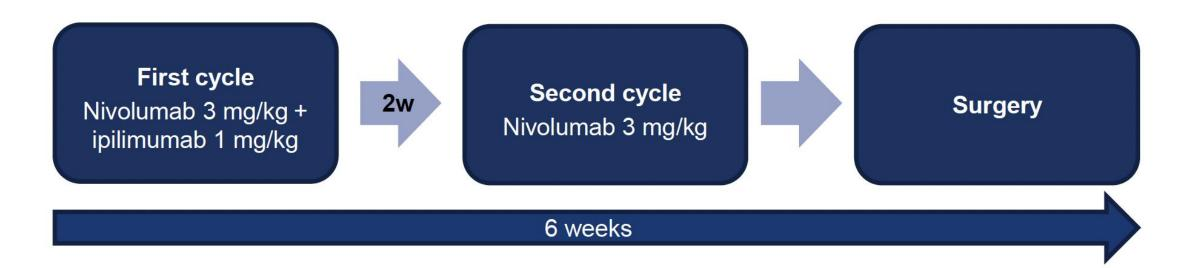
Patients with dMMR or pMMR non-metastatic tumors received a single dose of ipilimumab and two doses of nivolumab before surgery o

	dMMR tumors $(n=21)$	pMMR tumors (n=19)		
Age at enrollment (years)	Age at enrollment (years)			
Median (range)	58.4 (22-82)	65.9 (44-77)		
Sex (n (%))				
Female	12 (57)	10 (53)		
Male	9 (43)	9 (47)		
Eastern Cooperative Oncology Group performance status				
0	21 (100)	19 (100)		
Clinical disease stage (n (%))				
1	2 (9.5)	5 (20)		
П	2 (9.5)	7 (35)		
IIIA	1 (4.8)	1(5)		
IIIB	10 (47.6)	6 (30)		
IIIC	6 (28.6)	1(5)		
Primary tumor location (n (%))				
Right colon	14 (67)	8 (42)		
Left colon	5 (24)	11 (58)		
Transverse colon	2 (10)	1(5)		
Lynch syndrome	7 (33)	0(0)		



Pathological response was observed in 20/20 (100%) dMMR tumors with 12 pathological complete responses. In pMMR tumors, 4/15 (27%) showed pathological responses.

NICHE-2: Neoadjuvant immunotherapy in locally advanced MMR-deficient colon cancer



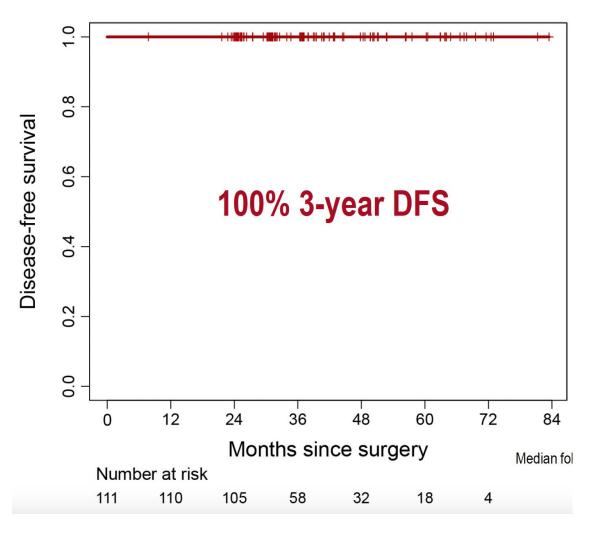
Key eligibility criteria

- Non-metastatic dMMR colon cancer, previously untreated
- cT3 and/or N+ based on radiographic staging
- No clinical or radiologic signs of obstruction or perforation

Results From NICHE-2 Study

Characteristic		All patients, <i>n</i> = 115
Median age (range) – yr		60 (20-82)
Female sex – no. (%)		67 (58)
Tumor stage – no. (%)	cT2 cT3 or cT3-4 cT4a cT4b	17 (15) 24 (21) 41 (36) 33 (29)
Nodal status – no. (%)	cN0 cN+	38 (33) 77 (67)
Lynch syndrome – no. (%)		37 (33)

Five patients had grade 3 or 4 adverse events



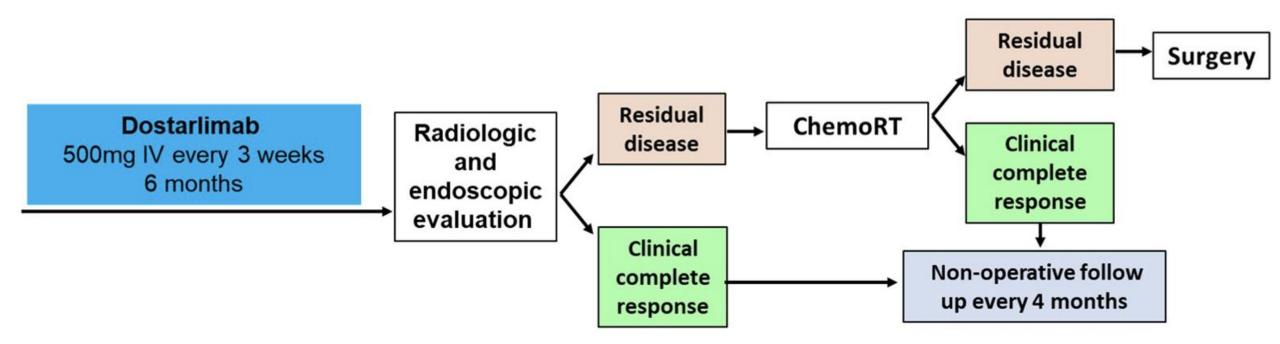
Chalabi ESMO 2024

Take Away Points From MMR-Deficient Colon Cancer

- Immunotherapy is standard of care for initial management of stage 4 MMR-Deficient CRC
- Pembrolizumab and IPI/NIVO are superior to traditional chemotherapy
- Immunotherapy is safe and side effects are manageable
- There is promising data for use of immunotherapy in locally advanced colon cancer

Neo-Adjuvant Immunotherapy in MMR-deficient Locally Advanced Rectal Cancer

Dostarlimab- Study Design

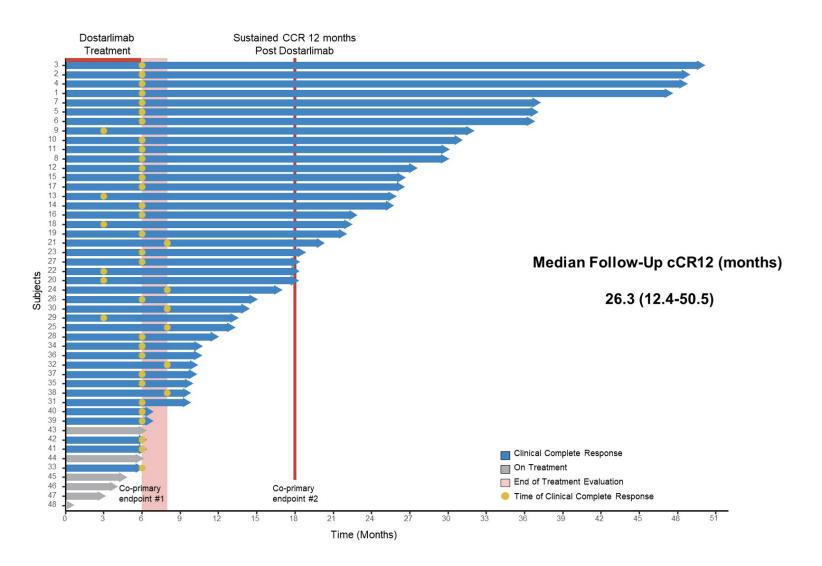


Patient Characteristics

		Patient Demographics N= 48	N (%)
	Female Sex		28 (58)
	Median Age (range)		51 (26,78)
	Race		
Mostly locally advanced rectal ca	ncer White		37 (77)
nobery robarry davanced rebear of	Asian		5(10)
85% node positive	Black		6 (13)
	Non Hispanic/Latino		42 (85)
31% T4 primary tumors	Hispanic/Latino		6 (13)
	Tumor Stage		
	T 0/1/2		10 (21)
	Т 3		23 (48)
	Т 4		15 (31)
	N +		41 (85)
	Median Distance from anal verge ((cm)	5.1 (0, 14.8)

Durable Response s

- 100% complete clinical response in 42 patients
- Durable responses
- No recurrence for over 2 years
- No patient required chemotherapy, radiation or surgery

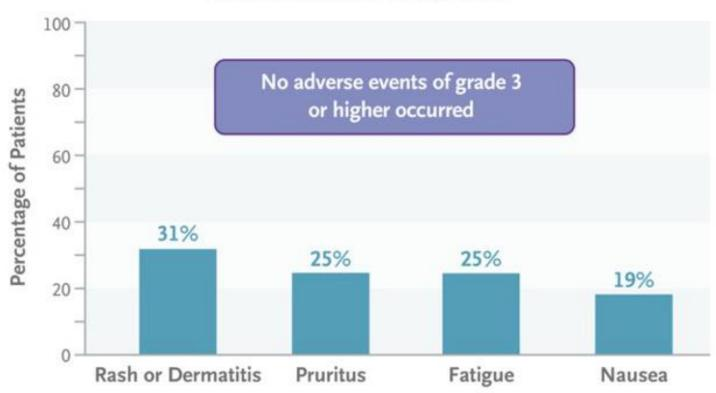


Cercek et al. ASCO 20

Toxicit

• Very well tolerated

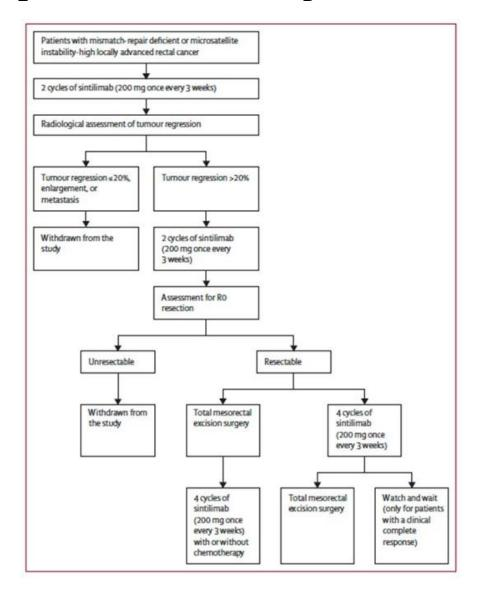
• No grade 3 or higher adverse events



Adverse Events of Grade 1 or 2

Cercek et al. NEJM 2

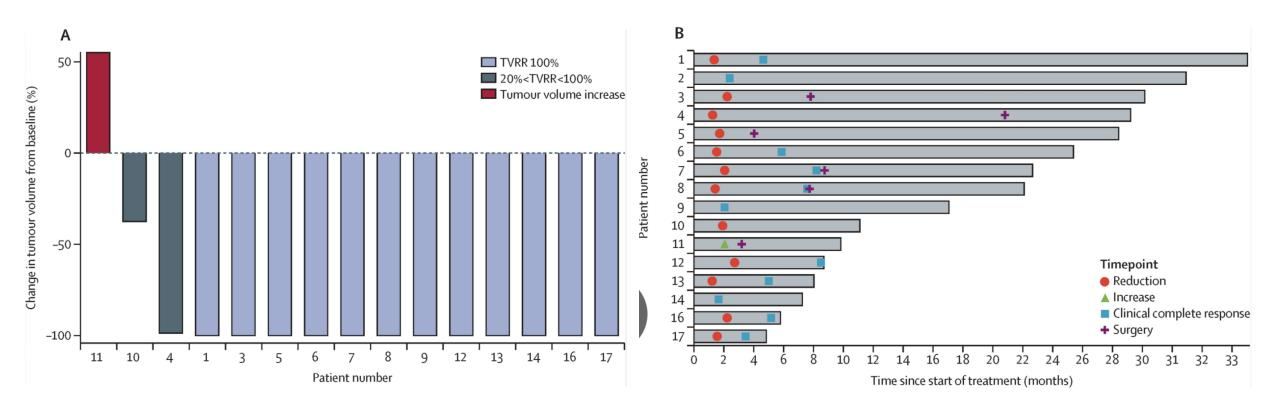
Neoadjuvant PD-1 blockade with sintilimab in mismatchrepair deficient, locally advanced rectal cancer: an open-label, single-center phase 2 study



6 (35%) 11 (65%) 50 (35-59) 6 (35%) 10 (59%) 7 (41%)
11 (65%) 50 (35-59) 6 (35%) 10 (59%)
50 (35-59) 6 (35%) 10 (59%)
6 (35%) 10 (59%)
10 (59%)
7(41%)
/ (4170)
2 (12%)
10 (59%)
5 (29%)
3 (18%)
14 (82%)
4(24%)
5 (29%)
7 (41%)
9 (53%)
1(6%)
Oncology Group. *Confir

Chen et al. Lancet GH

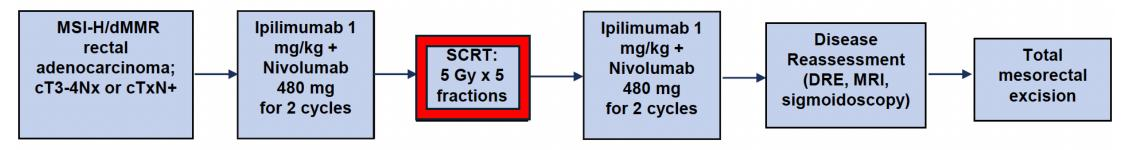
Results- High Responses with Sintilimab



Complete response was noted for 12 (75%; 95% CI 47–92) of 16 patients

Chen et al. Lancet GH

Neoadjuvant nivolumab plus ipilimumab in microsatellite instability-high/deficient mismatch repair rectal tumors: ECOG-ACRIN EA2201



Eligibility:

- cT3/4Nx or cTxN+ rectal adenocarcinoma (within 15 cm of anal verge)
- MSI-H and/or dMMR by local testing
- No active autoimmune disease
- No chronic prolonged systemic steroids

NCT04751370

Statistical Design:

 Two-stage, single-arm, phase II multicenter study (N = 31)

Primary endpoint:

pCR rate (or pCR + cCR if low TME rate)

1 cycle = 28 days Short course radiation therapy (SCRT): 25 Gy

Results- 57% complete response

	n = 14
pCR plus cCR rate (95% CI)	8/14 57.1% (31.2%-83.1%)
pCR rate of those who underwent TME	3/3 (100%)

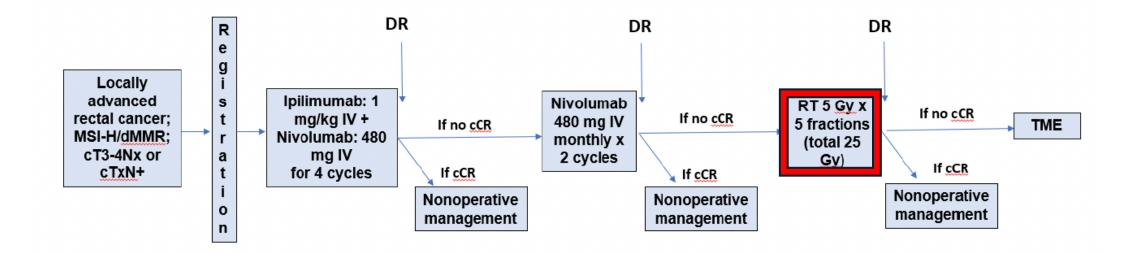
Protocol treatment received (n = 14):

- Nivo/ipi: 14/14 patients (range, 1-4 cycles; median 4; mean 3.29)
- SCRT: 12/14 patients
- TME: 3/14 patients

Reasons for not completing all protocol-specified treatment (n=11):

- TME deferred due to achievement of cCR (n=5)
- Subject consent withdrawal (n=2)
- Adverse events (n=4)

results of other trials showing improved outcomes with immunotherapy alone EA2201 Schema



Primary endpoint: Clinical complete response rate (cCR)

All 4 cycles of nivolumab/ipilimumab upfront (prior to consideration of SCRT and with 2 additional cycles of nivolumab monotherapy to be given prior to SCRT and

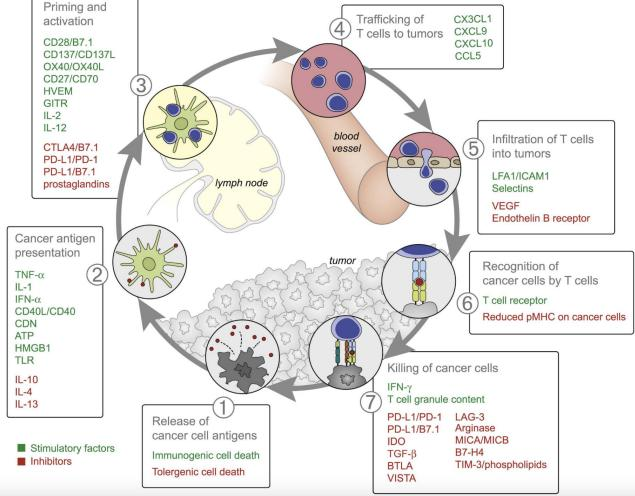
Immunotherapy in MMR-Proficient Colon and Rectal Cancer

MMR-Proficient CRC and Immunotherapy

- MMR-Proficient tumors are biologically different
- MMR proficient tumors are typically characterized by an immune-excluded microenvironment
- Reduced or inactive CD8 T-cell lymphocytes and diminished expression of immune checkpoint proteins on the tumor cells.
- Clinical trials have evaluated the combination of checkpoint inhibitors with other immunomodulatory cancer therapies to increase cellular immunogenicity.

90-95% of all

• To Date: No major success



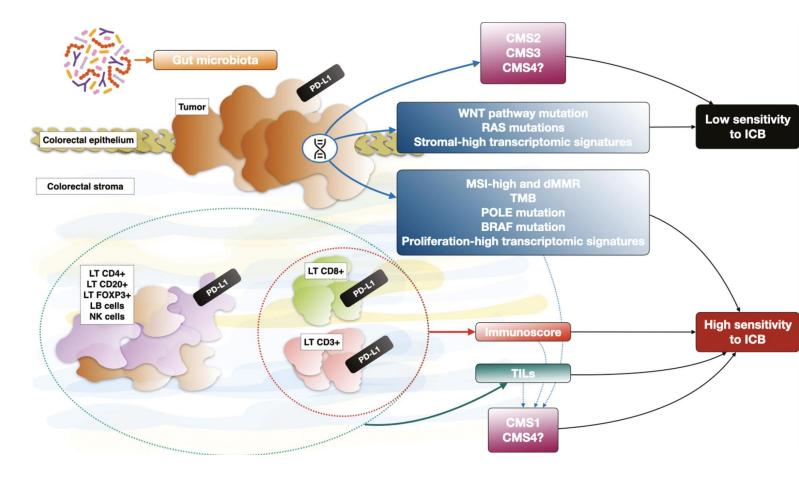
Chen et al. Immunity

Predictive Biomarkers for Immunotherapy in MSS CRC

No single biomarker can independently predict responses to ICB in patients with CRC except MMR status

Potential Biomarkers

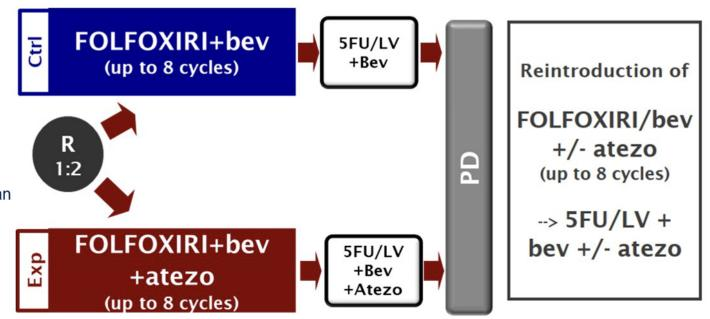
- Immunoscore, TILs, TMB
- Intestinal Microbiota Signature
- POLE mutations



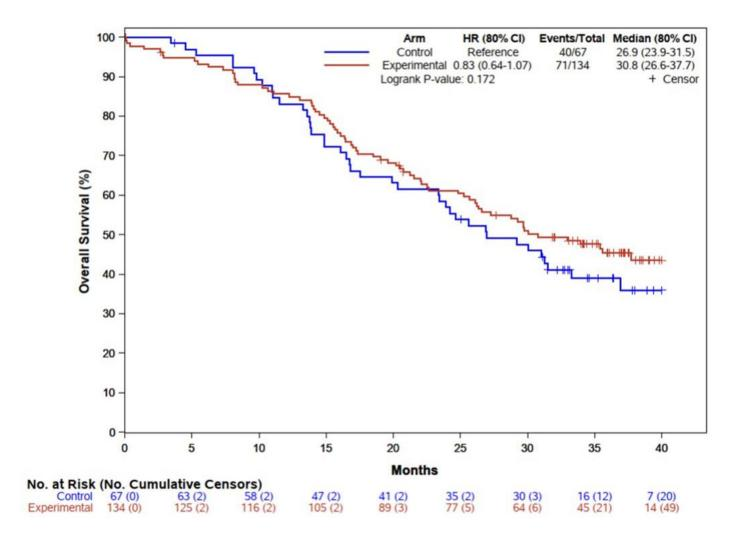
Immunotherapy in CRC-MSS in first line setting ATEZOTRIBE Study

Key eligibility criteria

- Previously untreated, unresectable and RECIST v1.1measurable mCRC
- Age 18-75 years
- ECOG PS ≤ 2 (ECOG PS= 0 if age= 71-75 years)
- · Adjuvant oxaliplatin-containing chemotherapy not allowed
- Adjuvant fluoropyrimidine monotherapy allowed if more than 6 months elapsed between the end of adjuvant and first relapse
- · Adequate bone marrow, liver and renal functions
- No contraindications to ICI



Survival Benefit of addition of Atezolizum ab in pMMR



Neoadjuvant botensilimab plus balstilimab in resectable MMR proficient and deficient CRC NEST Study

NEST Protocol (NCT05571293):

- **NEST-1** 1 dose of 75mg Botensilimab (BOT)
 - > 2 doses of 240mg Balstilimab (BAL) 2 weeks apart

NEST-2

- > 1 dose of 75mg Botensilimab (BOT)
- > Up to 4 doses of 240mg Balstilimab (BAL) 2 weeks apart





Resectable non-metastatic colon cancer

No contraindication for IO administration

Surgical resection occurs within 1-6 weeks after completion of therapy

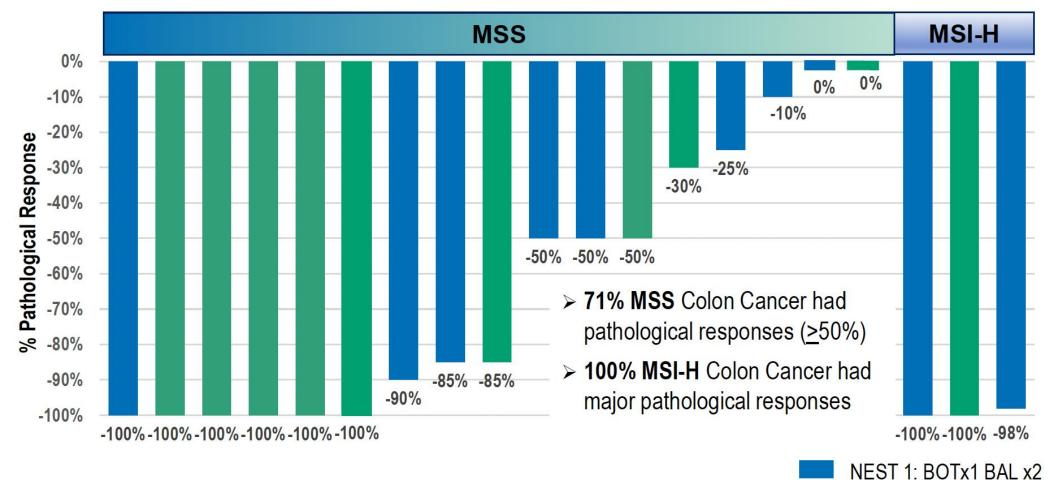
Patient Characteristics and AEs

	NEST 1 (N=10)	NEST 2 (N=10)
Median Age (range)-yr	67(35-79)	67 (23-76)
Sex (F)	70%	40%
Median Time to OR from C1D1 (range), days	29.5 (21-38)	57 (45-81)
Adjuvant Chemotherapy	70%	Too early to report
Unresolved irAE*	0%	0%

*2 patients with Grade 3 diarrhea/colitis managed with infliximab and short course steroids

Neoadjuvant BOT/BAL was safe and did not delay planned surgery

Exceptional Responses in pMMR

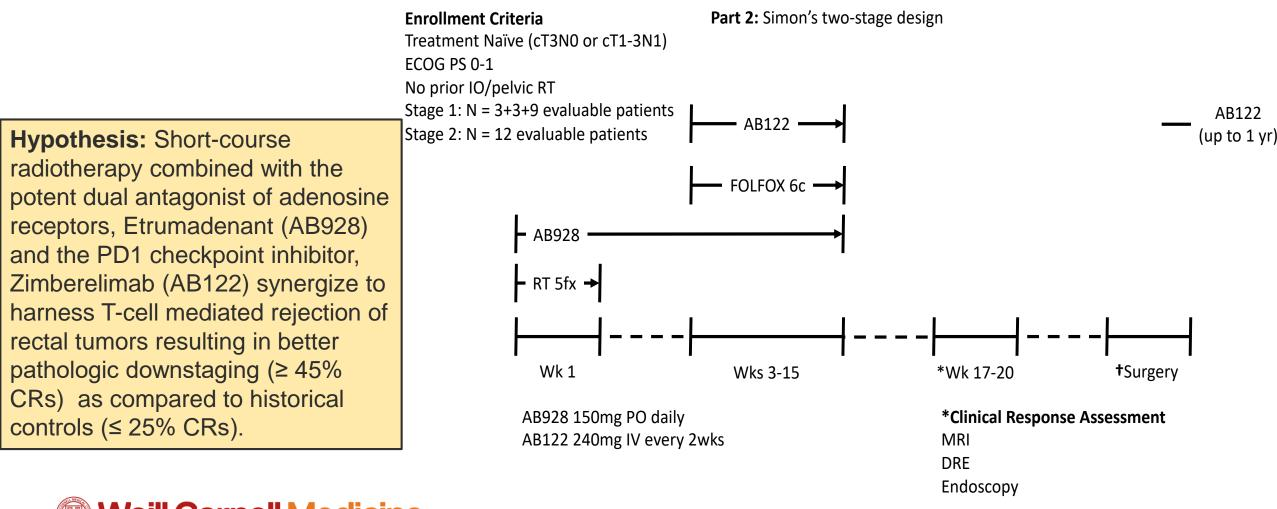


NEST 2: BOTx1 BAL x4

ESMO GI 2024

Ongoing Studies

A Phase I-II Study to Test the Safety and Efficacy of <u>PD1</u> Inhibitor (AB122) and Dual <u>A</u>denosine Receptor A<u>n</u>tagonist (AB928) with Chemo<u>ther</u>apy after Short-Course <u>R</u>adiation [**PANTHER** Trial] for MSS Rectal Cancer - **NCT05024097**

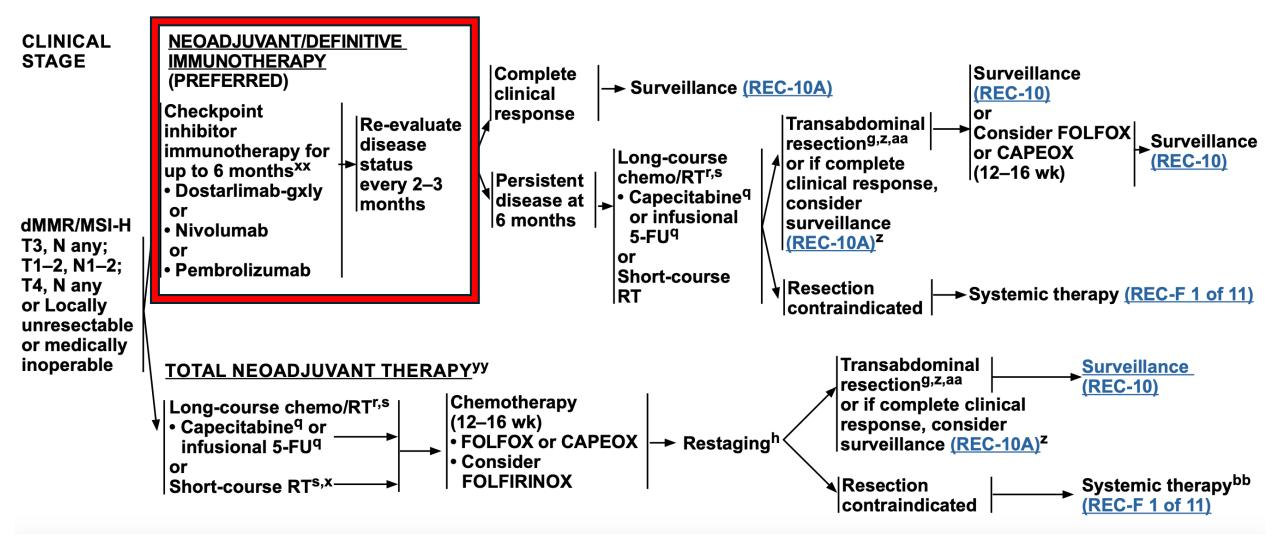


Weill Cornell Medicine

Slide Courtesy of Dr. Encouse Golden ^{†Pathol}

†Pathologic Response Assessment

NCCN Guidelines for MSI-H Rectal Cancer



Take Away Points!

- It is essential to check MMR status before starting therapy in LARC
- Immunotherapy should be preferred initial treatment for MMR-deficient LARC (unless there is a contraindication)
 - ➢Manageable side effects
 - ➢Higher and durable response
- Duration of therapy?
- Single vs Dual check point inhibitors?
- Long-term data is needed
- Immunotherapy in MMR-proficient LARC is not recommended outside of a clinical trial